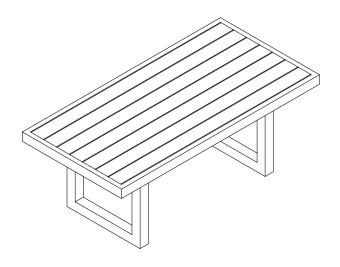
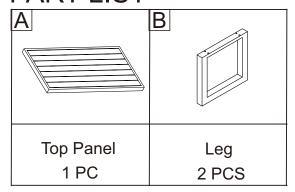


Outdoor Wicker Coffee Table CO7225



PART LIST



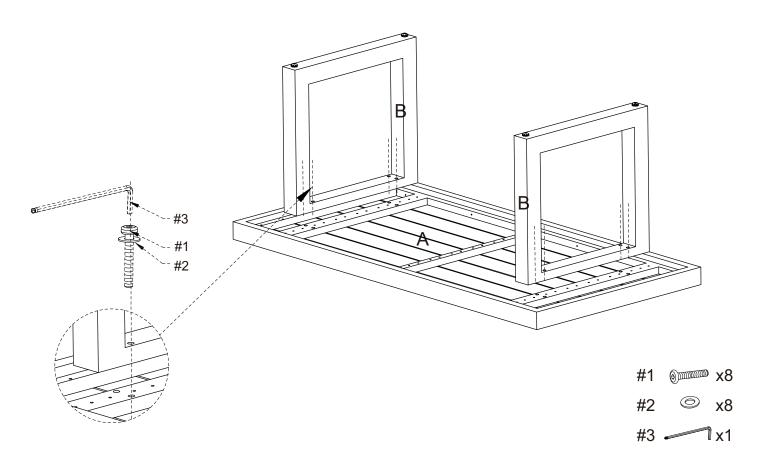
HARDWARE LIST

#1	#2	#3
M6*35mm	M6mm	M6mm
Bolt	Washer	Allen Key

EXTRA HARDWARE LIST

#1	#2
M6*40mm	M6mm
Bolt	Washer
1 PC	1 PC

Step 1. Lay top panel (part A) down on a soft flat surface, such as carpet, as shown below. Attach legs (part B) to top panel (part A) using bolts(part #1), washers (part #2) and allen key (part #3).



Step 2. Carefully turn table upright.

